

XSL/SE/2022-23/32

November 11, 2022

The Secretary The Secretary
Listing Department Listing Department

BSE Limited National Stock Exchange of India Limited

PJ Towers, Exchange Plaza, 5th Floor,

Dalal Street, Plot No. C/1, G Block, Bandra Kurla Mumbai - 400 001 Complex, Bandra (East), Mumbai 400051

Script Code: 532616 Script Code: XCHANGING

Sub: Newspaper advertisement pertaining to financial results of Q2 FY 2022-23

Xchanging Solutions Limited, a DXC Technology Company

CIN: L72200KA2002PLC030072

Registered Office: Kalyani Tech Park - Survey no 1, 6 & 24, Kundanhalli Village, K R Puram Hobli, Bangalore – 560066, Karnataka, India

T +91.(0) 80.43640000

www.dxc.com

Dear Sir/Madam,

Pursuant to Regulation 47 of the SEBI (Listing Obligations and Disclosure Requirements) Regulations, 2015 as amended, please find enclosed copies of the newspaper advertisement pertaining to financial results of the Company for the quarter ended September 30, 2022. The advertisements were published in Financial Express (English) and Sanjevani (Kannada language) newspapers.

This information will also be hosted on the Company's website in due course, at https://dxc.com/in/en/about-us/xchanging-solutions-limited-investor-relations

This is for your information and records.

Thanking You,

Yours sincerely,

For Xchanging Solutions Limited

Mayank Jain

Company Secretary cum Compliance Officer

Membership Number: A26620

Address: Kalyani Tech Park - Survey No 1, 6 & 24, Kundanhalli Village,

K R Puram Hobli, Bangalore - 560066, Karnataka, India



FINANCIAL EXPRESS



KENNAMETAL

KENNAMETAL INDIA LIMITED

CIN: L27109KA1964PLC001546

Registered Office: 8/9th Mile, Tumkur Road, Bengaluru-560 073 Ph: +91 80 43281 444/215, Fax: +91 80 43281137 Email: in.investorrelation@kennametal.com, Website: www.kennametal.com/kennametalindia

EXTRACT OF THE STANDALONE & CONSOLIDATED UNAUDITED FINANCIAL RESULTS FOR THE QUARTER ENDED 30TH SEPTEMBER 2022

	Particulars		Stand	lalone			Conso	lidated	
SI.		C	Quarter Ended			Quarter Ended			Year Ended
No.		30.09.2022	30.06.2022	30.09.2021	30.06.2022	30.09.2022	30.06.2022	30.09.2021	30.06.2022
		(Un-audited)	(Audited)	(Un-audited)	(Audited)	(Un-audited)	(Audited)	(Un-audited)	(Audited)
1	Total income from operations	2,684	2,704	2,392	9,997	2,685	2,705	2,393	10,001
2	Net profit for the period (before tax, exceptional and/or extraordinary items)	390	383	378	1,530	391	382	378	1,526
3	Net profit for the period before tax (after exceptional and/or extraordinary items)	390	383	378	1,530	391	382	378	1,526
4	Net profit for the period after tax (after exceptional and/or extraordinary items)	314	283	283	1,145	315	281	283	1,141
	Total comprehensive income for the period (comprising profit/(loss) for the period (after tax) and other comprehensive income (after tax))	314	274	283	1,133	315	272	283	1,130
6	Paid-up equity share capital	220	220	220	220	220	220	220	220
7	Reserves	8.24		1:	6,124			- 1/2	6,243
	Earnings Per Share (EPS) Basic and Diluted (₹) (Face Value of ₹ 10 /- each)	14.31 14.31	12.85 12.85	12.89 12.89	52.11 52.11	14.33 14.33	12.81 12.81	12.88 12.88	51.94 51.94

- 1. In terms of Regulation 33 of SEBI (Listing Obligations and Disclosure Requirements) Regulations 2015, the aforesaid extract of unaudited financial results ("financial results") for the quarter ended September 30, 2022 of the Company have been reviewed by the Audit Committee and approved by the Board of Directors at their meeting held on November 10, 2022. The aforesaid financial results for the quarter ended September 30, 2022 have been reviewed by the statutory auditors of the Company.
- 2. The above is an extract of the detailed format of Financial Results filed with the Stock Exchange under Regulation 33 of the SEBI (Listing Obligations and Disclosure Requirements) Regulations, 2015. The full format of the Financial Results are available on the Stock Exchange website (www.bseindia.com) and on the Company's website (www.kennametal.com/kennametalindia).

For and on behalf of the Board of Directors Kennametal India Limited

Place: Bengaluru Date: 10th November 2022 Vijaykrishnan Venkatesan Managing Director DIN: 07901688

TECHNOLOGY

Xchanging Solutions Limited Registered Office: Kalyani Tech Park - Survey No 1, 6 & 24

Kundanhalli Village, K R Puram Hobli, Bengaluru - 560 066, Karnataka, India CIN: L72200KA2002PLC030072 Tel.: +91 80 4364 0000

Email: compliance@xchanging.com Website: www.dxc.com

Extract of unaudited consolidated financial results for the guarter and six months ended 30/09/2022

Particulars	Quarter ended 30/09/2022	Quarter ended 30/06/2022	11 TO SECURE SECTION OF THE PARTY OF THE PAR	A CONTRACTOR OF THE PROPERTY O	For the six Months ended 30/09/2021	Year ended 31/03/2022
	(Unaudited)	(Unaudited)	(Unaudited)	(Unaudited)	(Unaudited)	(Audited)
Total income from operations	4,653	4,581	4,391	9,234	9,075	18,284
Net Profit for the period before tax	1,659	1,653	1,462	3,312	2,918	6,087
Net Profit for the period after tax	1,200	1,496	1,881	2,696	2,943	5,257
Total Comprehensive Income (After tax) for the period	1,610	2,183	1,749	3,793	3,116	5,776
Paid up equity share capital (Face value per share Rs 10/-, fully paid)	11,140	11,140	11,140	11,140	11,140	11,140
Other Equity (excluding Revaluation Reserve)	-	-		53,998	47,545	50,205
Earnings per Equity Share (Face value of Rs.10 each) (not annualised for the quarters)						
Basic- In Rs. Diluted- In Rs.	1.08 1.08	1.34 1.34	1.69 1.69	2.42 2.42	2.64 2.64	4.72 4.72

Key numbers of Standalone Financial Results

(Rs. in lakhs)

Particulars	ended 30/09/2022	ended 30/06/2022		Months ended 30/09/2022	Months ended 30/09/2021	Year ended 31/03/2022
	(Unaudited)	(Unaudited)	(Unaudited)	(Unaudited)	(Unaudited)	(Audited)
Total income from operations	1,255	1,192	1,300	2,447	2,481	5,218
Net Profit for the period before tax	573	506	609	1,079	1,050	2,281
Net Profit for the period after tax	371	629	1,129	1,000	1,407	2,219
Total Comprehensive Income (After tax) for the period	371	639	1,128	1,010	1,391	2,199
Notes:						

 The above is an extract of the detailed format of Quarterly Financial Results filed with the Stock Exchanges under Regulation 33 of the SEBI (Listing Obligations and Disclosure Requirements) Regulations, 2015. The full format of the Quarterly Financial Results are available on the Stock Exchange websites, www.nseindia.com and www.bseindia.com and on the Company's website www.dxc.com/in/en/about-us/xchanging-solutions-limited-investor-relations.

By Order of the Board of Directors

Nachiket Vibhakar Sukhtankar Managing Director and Chief Executive Officer DIN: 08778377



Place: Mumbai

Date: November 10, 2022

VOLTAMP TRANSFORMERS LIMITED

CIN: L31100GJ1967PLC001437

Registered Office: Makarpura, Vadodara - 390014, Gujarat, India.

Email: voltamp@voltamptransformers.com Website: www.voltamptransformers.com

Phone: +91 265 2642011/12, 3041403/480

EXTRACT OF STATEMENT OF UNAUDITED FINANCIAL RESULTS FOR THE QUARTER & HALF YEAR ENDED 30th SEPTEMBER, 2022


	227			(Rs.in Lak	chs)
Sr. No.	Particulars	Quarter Ended 30/09/2022 (Unaudited)	Half Year Ended 30/09/2022 (Unaudited)	Quarter Ended 30/09/2021 (Unaudited)	Year Ended 31/03/2022 (Audited)
1	Total income from operations (net)	31763.14	58777.63	26319.98	112720.90
2	Net Profit / (Loss) for the period (before Tax, Exceptional and/or Extraordinary items)	5967.82	9310.73	4334.98	17320.72
3	Net Profit / (Loss) for the period before Tax (after Exceptional and/or Extraordinary items)	5967.82	9310.73	4334.98	17320.72
4	Net Profit / (Loss) for the period after tax (after Exceptional and/or Extraordinary items)	4593.51	7261.78	3507.77	13283.79
5	Total Comprehensive Income for the period [Comprising Profit for the period (after tax) and other Comprehensive Income (after tax)]	4606.14	7284.94	3482.14	13328.38
6	Paid up Equity Share Capital (face value of Rs. 10 each)	1011.71	1011.71	1011.71	1011.71
7	Reserves (excluding Revaluation Reserve)				93202.88
8	Earnings Per Share (not annualised)				
	Basic:	45.40	71.78	34.67	131.30
	Diluted:	45.40	71.78	34.67	131.30

Notes:

- 1) The above unaudited results for quarter and half year ended 30th September 2022 have been reviewed by the Audit Committee and approved by the Board of Directors at their respective meeting held on Thursday, 10[™]November, 2022.
- The above is an extract of the detailed format of quarter and half year ended 30th September 2022 Financial Results filed with the Stock Exchanges under Regulation 33 of the SEBI (Listing and Other Disclosure Requirements) Regulations, 2015. The full format of the Quarterly / Half yearly Financial Results are available on the Company's website at www.voltamptransformers.com and on the website of the Stock Exchanges at www.bseindia.com and www.nseindia.com.

For and on behalf of Board of Directors FOR VOLTAMP TRANSFORMERS LIMITED KUNJAL. L. PATEL

Place: Vadodara Date: 10th November, 2022





MULTIBASE INDIA LIMITED

Regd. Off & Factory Site: 74/5-6, Daman Industrial Estate, Kadaiya Village, Nani Daman - 396 210 (Union Territory) • Phone: (0260) 6614400 • Fax: (0260) 2221578; • Website: www.multibaseindia.com E-mail: compliance.officer@multibaseindia.com
 CIN: L01122DD1991PLC002959

STATEMENT OF UNAUDITED FINANCIAL RESULTS FOR THE QUARTER AND HALF YEAR ENDED SEPTEMBER 30, 2022

7	20				0	X	(₹ in lakhs
Sr. No.	Particular	Quarter ended September 30, 2022 (Unaudited)	Quarter ended June 30, 2022 (Unaudited)	Quarter ended September 30, 2021 (Unaudited)	Half year ended September 30, 2022 (Unaudited)	Half year ended September 30, 2021 (Unaudited)	Year ended March 31, 2022 (Audited)
1	Total Income from Operations	1,898.26	1,819.97	1,494.11	3,718.23	2,986.38	6,248.39
2	Net Profit / (Loss) for the period (before Tax, Exceptional and/or Extraordinary items#)	216.64	182.97	178.21	399.61	370.53	862.78
3	Net Profit / (Loss) for the period before tax (after Exceptional and/or Extraordinary items#)	216.64	182.97	178.21	399.61	370.53	862.78
4	Net Profit / (Loss) for the period after tax (after Exceptional and/or Extraordinary items#)	158.00	137.09	132.44	295.09	276.35	633.93
5	Total Comprehensive Income (Comprising Profit/ (Loss) after tax and Other Comprehensive Income after tax)	157.51	136.60	132.77	294.12	277.02	631.98
6	Equity Share Capital (Face value of share : ₹10/-)	1,262.00	1,262.00	1,262.00	1,262.00	1,262.00	1,262.00
7	Other Equity	0.00	0.00	0.00	0.00	0.00	0.00
8	Earnings per equity share in ₹						
2	(i) Basic:	1.25	1.09	1.05	2.34	2.19	5.02
	(ii) Diluted:	1.25	1.09	1.05	2.34	2.19	5.02

Notes:

The above is an extract of the detailed format of Unaudited financial results filed with the Stock Exchanges under Regulation 33 of SEBI (Listing Obligations and Disclosure Requirements) Regulation, 2015. The full format of the financial results for the quarter and half year ended September 30, 2022 are available on the Stock Exchange Website (www.bseindia.com) and on Company's website (www.multibaseindia.com) On behalf of Board

Deepak Dhanak (Managing Director) DIN: 03157491

Date: November 10, 2022

Place: Mumbai

FINE ORGANIC INDUSTRIES LIMITED

Reg Off: Fine House, Anandji street, off M G Road, Ghatkopar (East), Mumbai - 400 077. CIN: L24119MH2002PLC136003 Email: info@fineorganics.com; Web: www.fineorganics.com, Tel.: +91 (022) 21025000, Fax: +91 (022) 21028899

			Standalone		(₹ in Lakh			
Sr. No.	Particulars	Quarter ended 30th Sept. 2022	Six months ended 30th Sept. 2022	Quarter ended 30th Sept. 2021	Quarter ended 30 th Sept. 2022	Six months ended 30th Sept. 2022	Quarter ended 30" Sept. 202	
		(Unaudited)	(Unaudited)	(Unaudited)	(Unaudited)	(Unaudited)	(Unaudited)	
1	Total Income from Operations	82,809.41	1,58,067.57	42,955.14	91,916.90	1,66,690.55	43,839.68	
2	Net Profit / (Loss) for the period (before Tax, Exceptional and/or Extraordinary items)	22,032.02	43,023.71	6,809.43	26,036.93	47,908,93	6,798.73	
3	Net Profit / (Loss) for the period before Tax (after Exceptional and/or Extraordinary items)	22,032.02	43,023.71	6,809.43	26,036.93	47,908.93	6,798.73	
4	Net Profit / (Loss) for the period after Tax (after Exceptional and/or Extraordinary items)	16,399.61	32,127.27	4,996.63	20,262.82	36,242.65	4,987.66	
5	Total Comprehensive Income for the period [Comprising Profit / (Loss) for the period (after Tax) and Other Comprehensive Income (after Tax)]	16,442.24	32,173.37	5,004.09	20,305.45	36,288.75	4,995.12	
6	Paid up Equity Share Capital (face value ₹ 5 each)	1,533.00	1,533.00	1,533.00	1,533.00	1,533.00	1,533.00	
7	Earnings per equity share (face value of ₹ 5 each) for continuing and discontinued operations							
	1. Basic: ₹ (not annualised)	53.49	104.79	16.30	66.09	118.21	16.27	
Н	2. Diluted: ₹ (not annualised)	53.49	104.79	16.30	66.09	118.21	16.27	

Place: Mumbai

Date: 10th November, 2022

- a The above results have been reviewed by Audit Committee and approved by the Board of Directors in its meeting held on 10th November 2022.
- b The above is an extract of the detailed format of Statement of Standalone and consolidated unaudited Financial Results filed with the Stock Exchanges under Regulation 33 of the SEBI (Listing Obligations and disclosure Requirements) Regulations, 2015. The detailed Financial Results and this extract were reviewed by the Audit Committee and approved by the Board of Directors of the Company at the meeting held on 10" November 2022. The full format of the Statement of Standalone and consolidated unaudited Financial Results are available on the Company's website (www.fineorganics.com) and on the websites of National Stock exchange of India Limited (www.nseindia.com), BSE Limited (www.bseindia.com).

For and on behalf of the Board of Directors

(Mukesh Shah) Chairman and Managing Director DIN: 00106799

FINE ORGANICS

Adfactors 382



CYBER MEDIA (INDIA) LIMITED

CIN: L92114DL1982PLC014334

Registered Office: D-74, Panchsheel Enclave, New Delhi - 110 017, Tel. 011-26491320 Corporate Office: Cyber House, B-35, Sector-32, Gurugram, Haryana - 122 001, Tel. 0124-4822222 Website: www.cybermedia.co.in; Email: investorcare@cybermedia.co.in

Unaudited Consolidated Financial Results for the Quarter & Half Year Ended 30th September 2022

(Rupees in Lakhs)

01		3	Quarter Ende	d	Half Yea	ar Ended	Year Ended
SI. No	Particulars	Sep-22 (Unaudited)	Jun-22 (Unaudited)	Sep-21 (Unaudited)	Sep-22 (Unaudited)	Sep-21 (Unaudited)	Mar-22 (Audited)
1	Total income from operations (net)	1,885.95	1,703.99	1,390.51	3,589.94	2,700.84	7,156.88
2	Net profit/(loss) for the period before tax and exceptional items	90.10	77.59	28.90	167.69	43.85	223.23
3	Net profit/(loss) for the period before tax and after exceptional items	90.10	77.59	28.90	167.69	43.85	223.23
4	Net profit/(loss) for the period after tax	62.53	54.34	28.90	116.87	43.85	151.91
5	Total comprehensive income for the period	57.53	53.34	28.90	110.87	43.85	131.19
6	Paid-up equity share capital	1,566.72	1,566.72	1,566.72	1,566.72	1,566.72	1,566.72
7	Other Equity	12	-	- 4	194	12	2,611.44
8	Earnings per share (Face value per share Rs.10/-each)						
	a) Basic (Rs. per share)	0.37	0.34	0.18	0.85	0.28	0.84
	b) Diluted (Rs. per share)	0.37	0.34	0.18	0.85	0.28	0.84

Notes:

- The above consolidated financial results were reviewed by the Audit Committee at the meeting held on November 3, 2022 and approved and taken on record by the Board of Directors at the meeting held on November 10, 2022
- Standalone Information:

		Quarter Ende	d	Half Yea	Year Ended	
Particulars	Sep-22 (Unaudited)	Jun-22 (Unaudited)	Sep-21 (Unaudited)	Sep-22 (Unaudited)	Sep-21 (Unaudited)	Mar-22 (Audited)
Total Revenue	543.79	343.43	368.79	887.22	701.04	1,459.03
Profit before tax	22,08	28.39	1.71	50.48	(11.13)	6.08
Profit after tax	22.08	28.39	1.71	50.48	(11.13)	6.08
Other comprehensive income (OCI)	-		-			(14.13)
Total comprehensive income (Net of tax)	22.08	28.39	1.71	50.48	(11.13)	(8.05)


- The above is an extract of the detailed format of financial results filed with the Stock Exchanges under Regulation 33 of the SEBI (Listing Obligations and Disclosure Requirements) Regulations, 2015. The full format of the standalone and consolidated financial results are available on stock exchanges' website and on Company's website.
- Figures for the previous corresponding periods have been regrouped, wherever considered necessary.

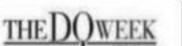
CMR


By Order of the Board of Cyber Media (India) Limited

Chairman and Managing Director DIN 00007520

digital











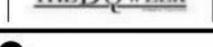
Pradeep Gupta



Place: New Delhi

Date: November 10, 2022







financialexp.epa.in

Sanjevani, Bangalore I ಬೆಂಗಳೂರು =

ಚೇಆೂರಿನಲ್ಲ ವೈಭವದ ಕನಕದಾಸರ ಜಯಂತಿ



ಗುಬ್ಬಿ 111-ಚೇಳೂರು. ನ. ತಾಲ್ಲೂಕು ಚೇಳೂರು ಪಟ್ಟಣದ ಡಾ. ಶ್ರೀ ಶಿವಕುಮಾರ ಸ್ರಾಮೀಜಿ ವೃತ್ತದಲ್ಲಿ ಕನಕದಾಸರ 535ನೇ ಜಯಂತಿಯನ್ನು ಅದ್ದೂರಿಯಾಗಿ ಆಚರಿಸಲಾಯಿತು.

ಸ್ವಾಮೀಜಿ ವೃತ್ತದಲ್ಲಿ ಕನಕದಾಸರ ಭಾವಚಿತ್ರವಿಟ್ರುಪೂಜೆಸಲ್ಲಿಸಿಪುಷ್ಪನಮನ ಸಮರ್ಪಿಸಲಾಯಿತು.

ಇದೇ ಸಂದರ್ಭದಲ್ಲಿ ಕನಕ ಯುವಕ ಸಂಘದ ವತಿಯಿಂದ ಸಿಹಿ ಹಾಗೂ

ತಿಂಡಿ ವ್ಯವಸ್ಥೆ ಮಾಡಲಾಗಿತ್ತು. ಈ ಸಂದರ್ಭದಲ್ಲಿ ಚೇಳೂರು ಗ್ರಾಮ ಪಂಚಾಯ್ತಿ ಅಧ್ಯಕ್ಷ ಸತೀಶ್, ಪಿಡಿಒ ಶ್ರೀನಿವಾಸ್, ಪುಟ್ರರಾಜು, ಬಸವರಾಜು, ಮುಖಂಡರಾದ ಸಿದ್ದರಾಜು, ಪೂಜಾರ್ ಸಿದ್ದಲಿಂಗಪ್ಪ, ಇಲ್ಲಿನ ಡಾ. ಶ್ರೀ ಶಿವಕುಮಾರ ಮಹಾಲಿಂಗಪ,ಮಧು,ಮೋಟಾರ್ ರಾಜು,ಗ್ರಾಮಪಂಚಾಯತ್ ಸದಸ್ಯರಾದ ವಿಜಯಕುಮಾರ್, ವಿಜಯಲಕ್ಷ್ಮಿ, ನೆರವೇರಿಸುವ ಮೂಲಕ ಗೌರವ ಜಯಮ್ಮ,ಆನಂದ್, ಶಿವಕುಮಾರ್ ಹಾಗೂ ಕನಕ ಯುವಕ ಸಂಘದ ಯುವಕರು ಪಾಲ್ಗೊಂಡಿದ್ದರು.

ಹಣ ವಾಪಸಾಗುವ ಯಾವುದೇ

ಲಕಣಗಳ ಕಂಡು ಬಾರದ ಹಿನ್ನೆಲೆಯಲ್ಲಿ

ಮನನೊಂದು ಆರತಿ ಆತ್ಮಹತ್ಯೆ

ಮಾಡಿಕೊಂಡಿದ್ದಾರೆ. ಡೆತ್ನೋಟ್

ಬರೆದಿಟ್ಟುಉಪನ್ಯಾಸಕಿ ಆರತಿ ಆತ್ಮಹತ್ಯೆ ಮಾಡಿಕೊಂಡಿದ್ದಾರೆ.ಬಸವಕಲ್ಯಾಣ

ಗ್ರಾಮೀಣ ಠಾಣಾ ಪೊಲೀಸರು

ಪ್ರಕರಣ ದಾಖಲಿಸಿ ತನಿಖೆಯನ್ನು

ಕ್ಷೆಗೊಂಡಿದ್ದಾರೆ.

ಆನ್ ಲೈನ್ ನಲ್ಲ ಮೋಸ ಉಪನ್ಯಾಸಕಿ ಆತ್ಮಹತ್ಯೆ

ಬೀದರ್,ನ.11– ಆನ್ ಲೈನ್ ನಲ್ಲಿ ಮೋಸ ಹೋಗಿದ್ದಕ್ಕೆ ನೊಂದ ಉಪನ್ಯಾಸಕಿಯೊಬ್ಬರು ಆತ್ಮಹತ್ಯೆಗೆ ಶರಣಾದ ಘಟನೆ ಬಸವಕಲ್ಯಾಣ ತಾಲೂಕಿನ ಇಸ್ಲಾಂಪುರ್ ಗ್ರಾಮದಲ್ಲಿ ನಿನ್ನೆ ನಡೆದಿದೆ.

ಇಸ್ಲಾಂಪುರ್ದ ಆರತಿ ಕನಾಟೆ(28) ಬಾವಿಗೆ ಹಾರಿ ಆತ್ರಹತ್ಯೆ ಮಾಡಿಕೊಂಡ ಉಪನ್ಯಾಸಕಿಯಾಗಿದ್ದಾರೆ.

ಮೃತ ಆರತಿ ಅವರು ಆನ್ ಲೈನ್ ನಲ್ಲಿ ಹಣ ತೊಡಗಿಸಿ ಮಾಡಿ 2.5 ಲಕ್ಷ ರೂ. ಕಳೆದುಕೊಂಡಿದ್ದರು.

ಪತ್ರಿಕೆಯಲ್ಲಿ ಪ್ರಕಟವಾಗುವ ಜಾಹೀರಾತುಗಳು ವಿಶ್ವಾಸಪೂ ರ್ಣವೇ ಆದರೂ ಅವುಗಳಲ್ಲಿನ ಮಾಹಿತಿ, ವಸ್ತುಲೋಪ-ದೋಷ, ಗುಣಮಟ್ಟ ಮುಂತಾದವ್ಯಗಳ ಕುರಿತು ಆಸಕ್ತ ಸಾರ್ವಜನಿಕರು ಜಾಹೀರಾತುದಾರರೊಡನೆಯೇ ವ್ಯವಹರಿಸಬೇಕಾಗುತ್ತದೆ. ಅದಕ್ಕೆ ಪತ್ರಿಕೆ ಜವಾಬ್ದಾರಿಯಾಗುವುದಿಲ್ಲ ಜಾಹೀರಾತು ವ್ಯವಸ್ಥಾಪಕರು

SOUTH INDIAN Bank BANASHANKARI BRANCH: # 569, Ground Floor, C.R. Complex, Main Road, Near Devegowda Petrol Bunk anagirinagara, Banashankari 3rd Stage, Banagirinagara, Banashankari 3[™] Stage, Banaalore 560 085. Ph: 080-26797634

Date: 10-11-2022
GOLD AUCTION NOTICE The Gold Articles pledged under the followi number/s at bank's branch Banashankari 3rd Stag agistered notices have been served/returned ndelivered, will be sold in public auction or private eaty on as is where is condition at Branch remises as under or any other convenient date and me without further notice at the risk and seponsibility of the pawners, if they are not released om the branch. Auction of Gold ornaments pledged der the following accounts will be held a anashankari 3rd Stage Branch, Bangalore on 21.11.2022 at 2.30 pm

0517653000034852 Bharath G B 27.5 Bank reserves its rights to cancel/adjourn the auction without giving any reason at any time Sd/- Manager
Corporate Office Regd. Office : SIB House,
T B Road, Mission Quarters, Thrissur, Kerala – 001
Ph : + 91-487-2420020, Fax : + 91-487-2420020
E-Mall : sibcorporate@sib.co.in,
Website : www.southindianbank.com

Corporate Identity #: L65191KL1929PLC001017

1 Total income from operations

6 Other Equity (including reserves)

extraordinary items)

The Sandur Manganese & Iron Ores Limited

900

68.84

21.03

EOR CON

2,701

8.25

Particulars

Net profit/ (loss) for the period/ year (before tax, exceptional and/ of

Net profit/ (loss) for the period/ year after tax (after exceptional and/or

Total comprehensive income for the period/ year [Comprising Profit/ (Loss) for the period (after tax) and Other Comprehensive Income (after tax)]

Earnings Per Share (of ₹10/- each) (for continuing and discontinue

5 Paid-up equity share capital (Face value of ₹ 10/- each)

STATEMENT OF STANDALONE AND CONSOLIDATED UNAUDITED FINANCIAL RESULTS FOR THE QUARTER AND HALF YEAR ENDED 30.09.2022

		Sta	andalone				Consolidated	₹ in lakh
Three months ended	Preceding three months ended	Corresponding three months ended in the previous year	Year to date figures for six months ended	Corresponding six months ended in the previous year	Previous year ended	Three months ended	Preceding three months ended	Corresponding six months ended in the previous year
30.09.2022	30.06.2022	30.09.2021	30.09.2022	30.09.2021	31.03.2022	30.09.2022	30.06.2022	30.09.2022
(Unaudited)	(Unaudited)	(Unaudited)	(Unaudited)	(Unaudited)	(Audited)	(Unaudited)	(Unaudited)	(Unaudited)
49,632	66,397	57,394	1,16,029	1,05,706	2,28,397	49,632	66,397	1,16,029
2,962	4,527	29,329	7,489	53,296	91,532	2,959	4,509	7,468
2,191	3,379	18,194	5,570	33,073	67,511	2,188	3,361	5,549
2,135	3,379	18,152	5,514	33,018	67,511	2,132	3,361	5,493

900

125.15

125.15

. Basic:

2. Diluted

1. The above is an extract of the detailed unaudited financial results for the quarter and half year ended 30 September 2022 filed with BSE Limited in compliance with Regulation 33 of the Securities and Exchange Board of India (Listing Obligations and Disclosure Requirements) Regulations, 2015. Full format of financial results for the quarter and half year ended 30 September 2022 is available on the websites of BSE Limited (www.bseindia.com) and the

900

12.79

- 2. Consequent to the incorporation of a wholly owned subsidiary, Sandur Pellets Private Limited on 7 May 2022, the Group started presenting its consolidated financials results from the quarter ended 30 June 2022. Accordingly, the comparatives of the previous periods are not applicable
- 3. During the quarter and half year ended 30 September 2022, the Company has made an investment of ₹200 lakh in Sandur Pellets Private Limited. Further, subsequent to the period end, the Company has made an additional investment of ₹1,800 lakh in the said subsidiary
- 4. On 10 April 2022, the Board had approved for issuing two new equity shares, at its face value of ₹10/- each, on a right basis, for every one equity share of the Company held by the eligible shareholders on the record date Subsequently, in the Board meeting held on 21 July 2022, the Board had fixed the record date as 27 July 2022 for the purposes of determining the names of eligible shareholders to apply for rights issue. During the quarter ended 30 September 2022, the rights issue has been concluded by issue of 1,80,03,882 equity shares of ₹10/- amounting to ₹1,800.39 lakh. Consequently, pursuant to Ind AS 33, basic and diluted earnings per share for the periods presented in the financial results have been adjusted after giving the impact for the bonus element in respect of the aforesaid rights issue
- 5. During the quarter and half year ended 30 September 2022, the Company has entered into a Share Subscription and Shareholders Agreement with Renew Green Energy Solutions Private Limited (RGESPL) and Renew Sandur Green Energy Private Limited (RSGEPL) and Power Purchase Agreement with RSGEPL for the purpose of captive consumption of renewable power at its Metal & Ferroalloys Plant. The Company will be subscribing to 49% of the Paid-up Equity Share Capital in RSGEPL

for and on behalf of the Board of Directors

2,701

8.24

900

1.65.022

255.46

2,701

20.94

20.94

900

12.7

BAHIRJI A. GHORPADE Managing Director

Bengaluru 10 November 2022

ADC INDIA COMMUNICATIONS LIMITED

CIN: L32209KA1988PLC009313

No.10C, 2nd Phase, 1st Main, P.B. No. 5812, Peenya Industrial Area, Bangalore 560 058 Tel: +91 80 2839 6102 | Website: www.adckcl.com

EXTRACT OF UNAUDITED FINANCIAL RESULTS FOR THE QUARTER AND HALF YEAR ENDED SEPTEMBER 30, 2022

				(Rs. in I	_akhs except pe	er share data)
Particulars	Quarter ended 30.09.2022	Preceding 3 months ended 30.06.2022	Corresponding 3 months ended 30.09.2021	Year to date for the current period ended 30.09.2022	Year to date for the previous period ended 30.09.2021	Year to date for the Previous year ended 31.03.2022
	(Unaudited)	(Unaudited)	(Unaudited)	(Unaudited)	(Unaudited)	(Audited)
Total Income from Operations	3,650.70	3,295.67	3,326.71	6,946.37	6,035.90	11,892.51
Net Profit / (Loss) for the period (before Tax, Exceptional and Extraordinary items)	388.93	313.46	242.76	702.39	507.66	1,136.81
Net Profit / (Loss) for the period before tax (after Exceptional and Extraordinary items)	388.93	313.46	242.76	702.39	507.66	1,136.81
Net Profit / (Loss) for the period after tax (after Exceptional and Extraordinary items)	285.98	233.57	179.28	519.55	376.87	848.26
Total Comprehensive Income for the period [Comprising Profit for the period (after tax)	202.57	235.88	174.20	519.45	372.34	851.79
and Other Comprehensive Income (after tax)]	283.57	V	174.39	- 1-11-1	N. 1 (1-10) (1)	
Paid up Equity Share Capital	460.00	460.00	460.00	460.00	460.00	460.00
Other equity (excluding Revaluation Reserve)	4,439.33			4,439.33		4,563.88
Net worth	4,899.33	460.00	460.00	4,899.33	460.00	5,023.88
Earnings Per Share (of Rs. 10/- each)						
Basic and diluted (in Rs.) (Not annualised)	6.22	5.08	3.90	11.29	8.19	18.44
M. C. The shows it was a facilities of the deficiency				01-1-5-1		

Note: The above is an extract of the detailed format of Unaudited Financial Results filed with the Stock Exchanges under Regulation 33 of the SEBI (Listing and Other Disclosure Requirements) Regulations, 2015. The full format of the Unaudited Financial Results are available on the Stock Exchange websites (www.bseindia.com) and Company's website (www.adckcl.com)

By Order of the Board of Directors

Managing Director

ಸುನಿಲ್ ಅಗ್ರೋ ಫುಡ್ಸ್ ಲಿಮಿಟೆಡ್

CIN:L01111KA1988PLC008861, Website: www.sunilagro.in ನೋಂದಾಯಿತ ಕಚೇರಿ: ಪ್ಲಾಟ್ ನಂ.39-ಎ2, ಹೊಸಕೋಟೆ ಕೈಗಾರಿಕಾ ಪ್ರದೇಶ, ಚೊಕ್ಕಹಳ್ಳಿ, ಹೊಸಕೋಟೆ, ಬೆಂಗಳೂರು-562114

ಸೆಪ್ಟಂಬರ್ 30, 2022ಕ್ಕೆ ಅಂತ್ಯವಾದ ತಪಾಸಣೆಯಾಗದ ತ್ರೈಮಾಸಿಕ ಆರ್ಥಿಕ ಫಲಿತಾಂಶದ ತಃಖ್ತೆ

ಕ್ರ ಸಂ.	ವಿವರ	ಸೆಪ್ಟಂಬರ್ 30, 2022ಕ್ಕೆ ಅಂತ್ಯವಾದ ತ್ರೈಮಾಸಿಕಕ್ಕೆ (ತಪಾಸಣೆಯಾಗದ)	ಸೆಪ್ಟಂಬರ್ 30, 2021ರ ತ್ರೈಮಾಸಿಕಕ್ಕೆ ಅಂತ್ಯವಾದ ಹಿಂದಿನ ವರ್ಷದ ಅವಧಿಗೆ (ತಪಾಸಣೆಯಾಗದ)	ಮಾರ್ಚ್ 31, 2022ರ ವಾರ್ಷಿಕಕ್ಕೆ ಅಂತ್ಯವಾದದ್ದು (ತಪಾಸಣೆಯಾದ)
1	ವಹಿವಾಟಿನಿಂದ ಬಂದ ಒಟ್ಟು ಉತ್ಪತ್ತಿ (ಇತರೆ ಆದಾಯಗಳೂ ಸೇರಿದಂತೆ)	5,645.55	4,310.93	17,658.53
2	ಅವಧಿಗೆ ಸಂಬಂಧಿಸಿದ ನಿವ್ವಳ ಲಾಭ (ತೆರಿಗೆಗೆ ಮೊದಲು ಮತ್ತು ಹೊರತುಪಡಿಸಿದ ಅಂಶಗಳನ್ನು ಬಿಟ್ಟು)	26.19	44.10	144.34
3	ಅವಧಿಗೆ ಸಂಬಂಧಿಸಿದ ನಿವ್ವಳ ಲಾಭ, ತೆರಿಗೆಗೆ ಮೊದಲು (ಹೊರತುಪಡಿಸಿದ ಅಂಶಗಳ ನಂತರ)	26.19	42.35	142.38
4	ಅವಧಿಗೆ ಸಂಬಂಧಿಸಿದ ನಿವ್ವಳ ಲಾಭ, ತೆರಿಗೆಯ ನಂತರ (ಅಸಾಮಾನ್ಯ ಅಂಶಗಳ ನಂತರ)	31.91	36.51	104.62
5	ಒಟ್ಟಾರೆ ವ್ಯಾಪಕ ಆದಾಯ (ತೆರಿಗೆಯ ನಂತರದ ಲಾಭ(ನಷ್ಟ) ಒಳಗೊಂಡಂತೆ ಮತ್ತು ತೆರಿಗೆಯ ನಂತರದ ವ್ಯಾಪಕ ಆದಾಯ)	32.96	33.92	114.08
6	ಈಕ್ವಿಟಿ ಷೇರು ಬಂಡವಾಳ (ರೂ.10/–ರ ಷೇರಿನ ಮುಖಬೆಲೆ)	300.30	300.30	300.30
7	ಮೀಸಲು ನಿಧಿ (ಕಳೆದ ವರ್ಷದ ಆರ್ಥಿಕ ತಃಖ್ತೆಯಲ್ಲಿ ತೋರಿಸಿದ್ದ ಮರುಮೌಲ್ಯಮಾಪನದ ಮೀಸಲು ನಿಧಿ ಹೊರತುಪಡಿಸಿ)	1,251.61	1,217.59	1217.59
8	ರೂ.10/ರ ಬೆಲೆಯ ಪ್ರತಿ ಷೇರಿನ ಗಳಿಕೆ (ರೂ.ಗಳಲ್ಲಿ)			
ľ	ಎ) ಮೂಲ	1.06	1.22	3.48
	ಬಿ) ನಿಸ್ಸಾರವಾದದ್ದು / ದುರ್ಬಲಗೊಂಡಿದ್ದು	1.06	1.22	3.48

*ಅವಧಿಗೆ ಮಾತ್ರ ಸಂಬಂಧಿಸಿದ್ದು, ವಾರ್ಷಿಕ ವರದಿಯಲ್ಲ.

ಷರಾ: 1) ಸೆಪ್ಟಂಬರ್ 30, 2022ಕ್ಕೆ ಅಂತ್ಯಗೊಂಡ ತ್ರೈಮಾಸಿಕಕ್ಕೆ ಸಂಬಂಧಿಸಿದಂತೆ ತಪಾಸಣೆಯಾಗದ ಈ ಆರ್ಥಿಕ ಫಲಿತಾಂಶವು 10-11-2022 ರಂದು ನಡೆದ ಕಂಪೆನಿಯ ನಿರ್ದೇಶಕ ಮಂಡಳಿಯ ಸಭೆಯಲ್ಲಿ ಅನುಮೋದನೆಗೊಂಡಿರುತ್ತದೆ. 2) ಶಾಸನಬದ್ಧ ಲೆಕ್ಕತಪಾಸಣಾಗಾರರು ಅನರ್ಹವಾದ ತಪಾಸಣಾ ಅಭಿಪ್ರಾಯವನ್ನು ವ್ಯಕ್ತಪಡಿಸಿರುತ್ತಾರೆ. 3) ಪ್ರಸ್ತುತ ಕಂಪೆನಿಯ ಆರ್ಥಿಕ ಫಲಿತಾಂಶವು ಕಂಪೆನೀಸ್ ಇಂಡಿಯನ್ (ಅಕೌಂಟಿಂಗ್ ಸ್ಟಾಂಡರ್ಡ್) ಕಾಯ್ದೆ, 2015ರಲ್ಲಿನ ತಿದ್ದುಪಡಿಗೆ ಒಳಪಟ್ಟಂತೆ ಇಂಡಿಯನ್ ಅಕೌಂಟಿಂಗ್ ಸ್ಟಾಂಡರ್ಡ್ ("Ind AS")ರ ಕಂಪೆನಿ ಕಾಯ್ದೆ 2013ರ ಸೆಕ್ಷನ್ 133ರ ಮಾರ್ಗಸೂಚಿಯಂತೆ ತಯಾರಿಸಲ್ಪಟ್ಟಿದೆ. 4) ಮೇಲಿನ ಫಲಿತಾಂಶವು ಸೆಬಿ (Listing Obligations and Disclosure Requirements)ನಿಯಮಗಳು, 2015ರ 33ನೇ ಅಧಿನಿಯಮದ ಅಡಿ ಸ್ಟಾಕ್ ಎಕ್ಸ್ ಚೇಂಚ್ ಗೆ ಸಲ್ಲಿಸಿರುವ ಫಲಿತಾಂಶದ ಸಾರಾಂಶವಾಗಿದೆ. ತ್ರೈಮಾಸಿಕದ ಆರ್ಥಿಕ ಫಲಿತಾಂಶದ ಸಂಪೂರ್ಣ ವಿವರವು ಬಿಎಸ್ಇ ವೆಬ್ಸೈಟ್ನಲ್ಲಿ (URL:www.bseindia.com/corporates) ಮತ್ತು ಕಂಪೆನಿಯ ವೆಬ್ಸ್ಟ್ (www.sunilagro.in) ಇಲ್ಲಿ ಲಭ್ಯವಿರುತ್ತದೆ.

ಮಂಡಳಿಯ ಆದೇಶದ ಮೇರೆಗೆ.

ಸುನಿಲ್ ಅಗ್ರೋ ಘಡ್ ಲಿಮಿಟೆಡ್ ಪರವಾಗಿ, ಸ್ಥಳ: ಬೆಂಗಳೂರು ಪ್ರಮೋದ್ ಕುಮಾರ್ ಎಸ್, ಮುಖ್ಯ ಕಾರ್ಯನಿರ್ವಾಕ ಅಧಿಕಾರಿ ಮತ್ತು ನಿರ್ದೇಶಕರು. DIN00719828 ದಿನಾಂಕ: 10-11-2022

Xchanging Solutions Limited

Registered Office: Kalyani Tech Park - Survey No 1, 6 & 24 Kundanhalli Village, K R Puram Hobli, Bengaluru – 560 066, Karnataka, India CIN: L72200KA2002PLC030072

Tel.: +91 80 4364 0000 Email: compliance@xchanging.com Website: www.dxc.com

Place: Bangalore

Date: November 10, 2022



(Rs. in lakhs)

Extract of unaudited consolidated financial results for the guarter and six months ended 30/09/2022

Extract of unaudited consolidated illiancia	i results for th	ie quarter and	SIX IIIOIILIIS EIIUEU	30/03/2022		
				(Rs. in	lakhs except for p	er share data)
Particulars	Quarter ended 30/09/2022	Quarter ended 30/06/2022	Corresponding quarter ended 30/09/2021		For the six Months ended 30/09/2021	Year ended 31/03/2022
	(Unaudited)	(Unaudited)	(Unaudited)	(Unaudited)	(Unaudited)	(Audited)
Total income from operations	4,653	4,581	4,391	9,234	9,075	18,284
Net Profit for the period before tax	1,659	1,653	1,462	3,312	2,918	6,087
Net Profit for the period after tax	1,200	1,496	1,881	2,696	2,943	5,257
Total Comprehensive Income (After tax) for the period	1,610	2,183	1,749	3,793	3,116	5,776
Paid up equity share capital (Face value per share Rs 10/-, fully paid)	11,140	11,140	11,140	11,140	11,140	11,140
Other Equity (excluding Revaluation Reserve)	-	-	-	53,998	47,545	50,205
Earnings per Equity Share (Face value of Rs.10 each) (not annualised for the quarters)						
Basic- In Rs.	1.08 1.08	1.34 1.34	1.69 1.69	2.42	2.64 2.64	4.72 4.72

Key numbers of Standalone Financial Results

Particulars	Quarter ended 30/09/2022	Quarter ended 30/06/2022	Corresponding quarter ended 30/09/2021		For the six Months ended 30/09/2021	Year ended 31/03/2022
	(Unaudited)	(Unaudited)	(Unaudited)	(Unaudited)	(Unaudited)	(Audited)
Total income from operations	1,255	1,192	1,300	2,447	2,481	5,218
Net Profit for the period before tax	573	506	609	1,079	1,050	2,281
Net Profit for the period after tax	371	629	1,129	1,000	1,407	2,219
Total Comprehensive Income (After tax) for the period	371	639	1,128	1,010	1,391	2,199

Notes: 1. The above is an extract of the detailed format of Quarterly Financial Results filed with the Stock Exchanges under Regulation 33 of the SEBI (Listing Obligations and Disclosure Requirements) Regulations, 2015. The full format of the Quarterly Financial Results are available on the Stock Exchange websites, www.nseindia.com and www.bseindia.com and on the Company's website www.dxc.com/in/en/about-us/xchanging-solutions-limited-investor-relations.

By Order of the Board of Directors

Nachiket Vibhakar Sukhtankar Managing Director and Chief Executive Office DIN: 08778377

ಕೆನ್ನಾಮೆಟಲ್ ಇಂಡಿಯಾ ಲಿಮಿಟೆಡ್

CIN: L27109KA1964PLC001546 ನೋಂದಾಯಿತ ಕಚೇರಿ: 8/9ನೇ ಮೈಲಿ, ತುಮಕೂರು ರಸ್ತೆ, ಬೆಂಗಳೂರು-560073 ದೂ.: +91 80 43281 444/215, ಫ್ಲಾಕ್ಸ್: +91 80 43281137 Email: in.investorrelation@kennametal.com, Website: www.kennametal.com/kennametalindia

ಸೆಪ್ಟೆಂಬರ್ 30, 2022ಕ್ಕೆ ಅಂತ್ಯಗೊಂಡ ತ್ರೈಮಾಸಿಕ ಪ್ರತ್ಯೇಕ ಹಾಗೂ ಕ್ರೋಢೀಕೃತ

ಅಪರಿಶೋಧಿತ ಆರ್ಥಿಕ ಫಲಿತಾಂಶಗಳ ಹೇಳಿಕೆಗಳು

				(8	ಶ್ರತಿ ಷೇರಿನ ಮಾಹಿತಿ	ಹೊರತುಪಡಿಸಿ, ಹೇ	ಳಿಕೆ ಇಲ್ಲದ ಹೊರತ	ಐ ಎಲ್ಲಾ ಮೊತ್ತಗಳು ನ	್ ಮಿಲಿಯನ್ ಗಳಲ್ಲಿ)
		ಪ್ರತ್ಯೇಕ				ಕ್ರೋಢೀಕೃತ			
ಕ್ರ ಸ	ವಿವರಗಳು	3 ತಿಂಗಳ ಅಂತ್ಯ			ವರ್ಷಾಂತ್ಯ	3 ತಿಂಗಳ ಅಂತ್ಯ			ವರ್ಷಾಂತ್ಯ
		30.09.2022	30.06.2022	30.09.2021	30.06.2022	30.09.2022	30.06.2022	30.09.2021	30.06.2022
		(ಅಪರಿಶೋಧಿತ)	(ಪರಿಶೋಧಿತ)	(ಅಪರಿಶೋಧಿತ)	(ಪರಿಶೋಧಿತ)	(ಅಪರಿಶೋಧಿತ)	(ಪರಿಶೋಧಿತ)	(ಅಪರಿಶೋಧಿತ)	(ಪರಿಶೋಧಿತ)
1	ಕಾರ್ಯಾಚರಣೆಗಳಿಂದ ಬಂದ ಒಟ್ಟು ಆದಾಯ	2,684	2,704	2,392	9,997	2,685	2,705	2,393	10,001
2	ಅವಧಿಯ ನಿವ್ವಳ ಲಾಭ (ತೆರಿಗೆ, ಅಸಾಧಾರಣ								
	ಮತ್ತು / ಅಥವಾ ಅಸಾಮಾನ್ಯ ಐಟಂಗಳ ಮುನ್ನ)	390	383	378	1,530	391	382	378	1,526
3	ತೆರಿಗೆಯ ಮುನ್ನ ಅವಧಿಯ ನಿವ್ವಳ ಲಾಭ								
	(ಅಸಾಧಾರಣ ಮತ್ತು / ಅಥವಾ ಅಸಾಮಾನ್ಯ								
	ಐಟಂಗಳ ನಂತರ)	390	383	378	1,530	391	382	378	1,526
4	ತೆರಿಗೆಯ ನಂತರ ಅವಧಿಯ ನಿವ್ವಳ ಲಾಭ								
	(ಅಸಾಧಾರಣ ಮತ್ತು / ಅಥವಾ ಅಸಾಮಾನ್ಯ								
	ಐಟಂಗಳ ನಂತರ)	314	283	283	1,145	315	281	283	1,141
5	ಅವಧಿಯ ಒಟ್ಟು ಸಮಗ್ರ ಆದಾಯ [ಅವಧಿಯ								
	ಕ್ರೊಢೀಕೃತ ಲಾಭ / (ನಷ್ಟ) (ತೆರಿಗೆಯ ನಂತರ)								
	ಮತ್ತು ಇತರೆ ಸಮಗ್ರ ಆದಾಯ (ತೆರಿಗೆಯ ನಂತರ)]	314	274	283	1,133	315	272	283	1,130
6	ಪಾವತಿಸಿದ ಈಕ್ವಿಟಿ ಶೇರು ಬಂಡವಾಳ	220	220	220	220	220	220	220	220
7	ಮೀಸಲುಗಳು	-	-	-	6,124	-	-	-	6,243
8	ಪ್ರತಿ ಷೇರಿನ ಗಳಿಕೆ (ಇಪಿಎಸ್)	14.31	12.85	12.89	52.11	14.33	12.81	12.88	51.94
	ಮೂಲ ಮತ್ತು ವಿಭಜಿತ (₹) (ಮುಖ ಬೆಲೆ ₹10/–	14.31	12.85	12.89	52.11	14.33	12.81	12.88	51.94
l	ಪತ್ರಿಯೊಂದಕ್ಕೆ)								1

ಟಿಪಣಿಗಳು:

ಸ್ಥಳ: ಬೆಂಗಳೂರು

ದಿನಾಂಕ: 10ನೇ ನವೆಂಬರ್, 2022

1. ಮೇಲೆ ತಿಳಿಸಿದ ಸೆಪ್ಟೆಂಬರ್ 30, 2022ಕ್ಕೆ ಅಂತ್ಯಗೊಂಡ ತ್ರೈಮಾಸಿಕ ಅಪರಿಶೋಧಿತ ಆರ್ಥಿಕ ಫಲಿತಾಂಶಗಳು ("ಆರ್ಥಿಕ ಫಲಿತಾಂಶಗಳು") 2015ರ ಸೆಬಿಯ ನಿಯಂತ್ರಣಗಳ (ಲಿಸ್ಪಿಂಗ್ ಬಾಧ್ಯತೆ ಮತ್ತು ಘೋಷಣೆಗಳ ಅವಶ್ಯಕತೆಗಳು) 33 ನಿಯಂತ್ರಣದಡಿ ಕಂಪನಿಯ ಲೆಕ್ಕಪರಿಶೋಧನಾ ಸಮಿತಿಯಿಂದ ಪರಿಶೀಲಿಸಲ್ಪಟ್ಟಿದೆ ಮತ್ತು ನವೆಂಬರ್ 10, . 2022ರಂದು ನಡೆದ ಕಂಪನಿಯ ನಿರ್ದೇಶಕರ ಮಂಡಳಿ ಸಭೆಯಲ್ಲಿ ಅನುಮೋದನೆಗೆ ಒಳಪಟ್ಟಿದೆ. ಕಾನೂನುಬದ್ದ ಲೆಕ್ಕ ಪರಿಶೋಧಕರು ಸೆಪ್ಟೆಂಬರ್ 30, 2022ಕ್ಕೆ ಅಂತ್ಯಗೊಂಡ ತ್ರೈಮಾಸಿಕ ಆರ್ಥಿಕ ಫಲಿತಾಂಶಗಳ ಪರಿಶೀಲನೆಯನ್ನು ನಡೆಸಿದ್ದಾರೆ.

2. ಮೇಲಿನ ಸಾರಸತ್ವವು 2015ರ ಸೆಬಿಯ ನಿಯಂತ್ರಣಗಳ (ಲಿಸ್ಪಿಂಗ್ ಬಾಧ್ಯತೆ ಮತ್ತು ಘೋಷಣೆಗಳ ಅವಶ್ಯಕತೆಗಳು) 33ನೇ ನಿಯಂತ್ರಣದಡಿ ಸ್ಟಾಕ್ ಎಕ್ಡ್ ಚೇಂಜ್ನಲ್ಲಿ ಸಲ್ಲಿಸಲಾಗಿರುವ ಆರ್ಥಿಕ ಫಲಿತಾಂಶದ ವಿಸ್ಕೃತ ನಮೂನೆಯ ಸಾರಾಂಶವಾಗಿದೆ. ಆರ್ಥಿಕ ಫಲಿತಾಂಶಗಳ ಪೂರ್ಣ ನಮೂನೆಯು ಸ್ಟಾಕ್ ಎಕ್ಕ್ಚೇಂಜ್ ವೆಬ್ಸ್ಟೆಟ್ (www.bseindia.com) ಮತ್ತು ಕಂಪನಿಯ ವೆಬ್ಸೈಟ್ (www.kennametal.com/kennametalindia) ನಲ್ಲಿ ಲಭ್ಯವಿದೆ. ಕೆನ್ನಾಮೆಟಲ್ ಇಂಡಿಯಾ ಲಿಮಿಟೆಡ್ನ

> ಮಂಡಳಿಯ ನಿರ್ದೇಶಕರುಗಳ ಪರವಾಗಿ ಸಹಿ/-

ವಿಜಯ್ ಕೃಷ್ಣನ್ ವೆಂಕಟೇಸನ್ ವ್ಯವಸ್ಥಾಪಕ ನಿರ್ದೇಶಕರು



Date: November 10, 2022

Place: Mumbai

